

In Store for Bond Investors, More Punch or a Shock?

By Thomas Higgins, PhD Chief Economist and Global Macro Strategist

David Leduc, CFA
Chief Investment Officer

Standish Mellon Asset
Management Company LLC

Disappointing data has caused investors to become complacent about the risk of rising rates.

"I'm the fellow who takes away the punch bowl just when the party is getting good."

— Former Fed Chairman William McChesney Martin

EXECUTIVE SUMMARY

- Investors have become complacent about the risk of rising U.S. interest rates due partly to a weather-related slowdown in the economy.
- We believe that expectations for monetary policy could be altered by a pick-up in growth and inflation over the course of this year.
- We worry that the Fed's move from quantitative to qualitative forward guidance will add to market volatility by increasing uncertainty about the future path of interest rates.
- We continue to advocate having exposure to U.S. investment grade and high yield corporate bonds given stable to improving fundamentals.
- Although geopolitical risks are clouding the near term outlook, valuations in the emerging market debt space are more attractive than they were a year ago.

THE SHOCK NO ONE IS TALKING ABOUT

Disappointing U.S. economic data at the start of 2014 has caused investors to become complacent about the risk of rising long-term U.S. interest rates. Indeed, after peaking just above 3.0% in December 2013, U.S. 10-year Treasury yields have settled back in around 2.75% as of the end of March. Our view is that this may change in the spring as the weather-related drag on the U.S. economy fades and production rebounds following the build-up of business inventories in second half of 2013.





Rising inflation expectations could also contribute to volatility.

The Fed's decision to move ahead with tapering its quantitative easing program (QE) at its March 18/19 policy meeting suggests policymakers share our view of the economy. Investors currently expect the Fed to end QE before year-end and begin increasing short-term interest rates by the middle of 2015. We believe expectations for monetary policy could be altered by a pick-up in growth and inflation over the course of this year.

Consequently, we see the risk of another spike in long-term Treasury yields similar to what occurred last spring when the Fed first contemplated tapering QE. We also worry that the Fed's move away from *quantitative* forward guidance on the labor market and toward *qualitative* guidance on broader economic and financial conditions will add to market volatility by increasing uncertainty about the future path of interest rates.

Fixed income sectors with large retail investor bases —such as emerging market debt and high yield bonds— are more vulnerable to this volatility given the risk of bond fund outflows. However, we believe that stable to improving corporate fundamentals will continue to be supportive of investment grade bonds and the high yield sector, while valuations in the emerging market space have become more attractive since last spring. Thus, we still advocate having exposure to these sectors of the fixed income markets

WHEN TO TAKE AWAY THE PUNCH BOWL

According to the Federal Reserve Act, the central bank should seek to "promote effectively the goals of maximum employment, stable prices, and moderate long-term interest rates." The Fed has interpreted maximum employment as an unemployment rate between 5.2% and 5.6% and price stability as inflation of close to 2% as measured by the personal consumption expenditures (PCE) deflator.²

The Fed has made significant progress on meeting its maximum employment goal. Since January 2010, the economy has added more than 8.2 million jobs and the unemployment rate has fallen three percentage points to 6.7%. This prompted the U.S. central bank to abandon its quantitative 6.5% threshold on the unemployment rate at its March policy meeting in favor of more qualitative guidance on the labor market, inflation expectations, and financial developments.³ The Fed originally adopted its unemployment threshold in December 2012 to provide the market with greater clarity about when the central bank might begin raising its policy rate. Looking ahead, we worry that the lack of explicit objectives will create greater uncertainty about the future path of interest rates and thus add to Treasury market volatility.

Rising inflation expectations could also contribute to volatility. Up to now, the Fed has struggled to meet its longer term inflation goal with the PCE deflator running just below 1%. This is probably the main reason why the U.S. central bank is not contemplating rate hikes today, despite the drop in the unemployment rate.

Yet, some of the temporary factors holding down inflation in 2013 are likely to reverse this year. For example, patent expirations caused the pharmaceutical products category to decline on a year-on-year for the first time in more than forty years. Second, we are beginning to see tentative signs that some measures of wage growth have not only bottomed, but are accelerating. Indeed, average

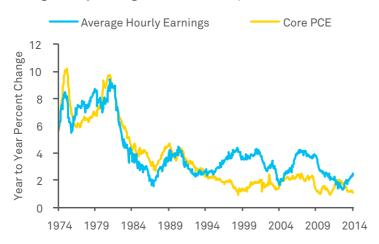
¹ http://www.federalreserve.gov/aboutthefed/section2a.htm

² Economic Projections of the Federal Reserve Board Members and Federal Reserve Bank Presidents, March 2014.

 $^{3 \}quad http://www.federal reserve.gov/news events/press/monetary/20140319a.htm$

hourly earnings (AHE) growth troughed at 1.5% year-to-year in October 2012, but has increased to 2.1% as of March 2014. This series has historically had an 80% correlation with core inflation excluding food and energy with a two month lead time.

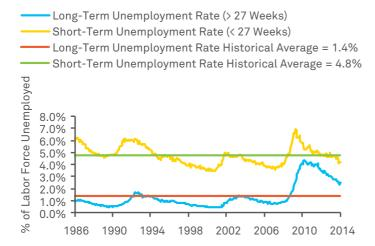
Figure 1: Average Hourly Earnings Point to a Pick-Up in Core Inflation



Source: The U.S. Bureau of Labor Statistics (BLS) as of March 31, 2014.

Recent research from the New York Fed and economist Robert Gordon supports our case that wage growth and inflation may be poised to accelerate.⁴ They found that short-term unemployment (26 weeks or less) is a more important driver of wage growth and underlying inflation than long-term unemployment (27 weeks or more).⁵ The unemployment rate for those out of work for 26 weeks or less stood at 4.3% in March compared to its historical average of closer to 4.9% suggesting there is less slack in the labor market than the official U-3 unemployment rate would imply.

Figure 2: Less Slack in the Labor Market than Official Figures Suggest



Source: The U.S. Bureau of Labor Statistics (BLS) as of March 31, 2014.

Recent research supports our case that wage growth and inflation may be poised to accelerate.

⁴ Robert J. Gordon. "The Phillips Curve Is Alive and Well: Inflation and the NAIRU During the Slow Recovery." Working Paper 19390. National Bureau of Economic Research. August 2013.

⁵ http://libertystreeteconomics.newyorkfed.org/2014/02/the-long-and-short-of-it-the-impact-of-unemployment-duration-on-compensation-growth-.html

As the year progresses, our view is that the combination of the end of the temporary factors suppressing inflation and modestly rising wage growth will lead PCE inflation to stabilize and begin to increase modestly. This may force the Fed to acknowledge that the economy may be operating much closer to its long-run potential than they previously thought which may alter investor expectations for monetary policy.

There are many ways to think about financial stability.

FINANCIAL STABILITY CONCERNS AT THE FED

Another factor that could increase market volatility is concern about financial stability at the Fed. After being blamed for inflating two asset bubbles in less than a decade, the Fed is now sensitive to fueling a third in the fixed income markets given their massive intervention in the U.S. Treasury market. In a recent speech, Fed Governor Jeremy Stein explicitly made the case for incorporating financial stability into the monetary policy framework. He argues, "monetary policy should be less accommodative—by which I mean that it should be willing to tolerate a larger forecast shortfall of the path of the unemployment rate from its full-employment level—when estimates of risk premiums in the bond market are abnormally low." 6

There are many ways to think about financial stability. Some of the recent research suggests that the focus should be on financial leverage. Yet, leverage can be difficult to measure and is better addressed through financial regulation. Instead, Governor Stein advocates a capital-markets centric view of financial stability. Specifically, he believes the Fed should track 1) the term premium, which is the expected excess return on longer-term Treasury bonds relative to short-term bills, and, 2) the credit risk premium, which is the expected excess return on bonds with credit risk (e.g., corporate bonds, or asset-backed securities) relative to Treasury securities.

Stein fears that when the Fed begins to increase interest rates investors will exit the fixed income markets en masse and the resulting shock will undo any of the benefits of the prior decline in credit spreads over the past few years. In fact, he finds that an increase of just 50 basis points what he calls the excess bond premium (credit spreads minus an estimate of the expected default losses on bonds) in a single quarter is associated with a two percentage point slowing of GDP growth over the next four quarters. By contrast, he says that declines in the term premium have no discernible effect at all on economic activity.

While Governor Stein acknowledges that the relationship between the excess bond premium and economic slowdowns may not be causal, he argues it is plausible that wider credit spreads could lead to reduced supply of credit and thus a slower pace of economic activity. Therefore, he believes the Fed would be warranted in using monetary policy to prevent credit markets from becoming overheated.

Although Mr. Stein is scheduled to leave the Fed at the end of May to return to his teaching position at Harvard, his views are shared by other members of the Board of Governors and regional Fed Presidents. The one notable exception is Fed Chair Janet Yellen who has acknowledged the Fed's need to detect and track asset bubbles when they are forming, but has argued that macroprudential supervision and regulation should be the main line of defense. During her confirmation hearings in the Senate,

⁶ Jeremy Stein. "Incorporating Financial Stability Considerations into a Monetary Policy Framework" The International Monetary Policy Forum. Washington, D.C. March 21, 2014.

⁷ Michael Woodford. "Inflation Targeting and Financial Stability." Leaving the Board NBER Working Paper Series 17967. Cambridge, Mass. National Bureau of Economic Research, April 2012.

Ms. Yellen said, "I would not rule out using monetary policy as a tool to address asset price misalignments. But because it's a blunt tool, and because Congress has asked us to use those tools to achieve the goals of maximum employment and price stability —which are very important goals in their own right—I would like to see monetary policy first and foremost directed toward achieving those goals."

The question is whether Ms. Yellen would override the majority at the Fed on issues of financial stability or whether she would be more of a consensus builder. Our view is the latter. As a result, we expect to hear more from the Fed on financial stability over the coming year. Nevertheless, we believe such concerns will take a back seat to the Fed's full employment and price stability mandate, especially at a time when it is little sign of an asset bubble in the broader fixed income markets.

Figure 3: Fed Voter Views on Using Monetary Policy to Address Financial Stability

Supporters	Detractors	Uncertain
	Janet L. Yellen,	
Stanley Fisher,	Board of	Lael Brainard, Board of
Vice Chair Nominee	Governors, Chair	Governors, Nominee
Jeremy C. Stein,	William C. Dudley,	
Board of Governors	New York	
Jerome H. Powell,		
Board of Governors		
Daniel K. Tarullo,		
Board of Governors		
Charles I. Plosser,		
Philadelphia		
Richard W. Fisher,		
Dallas		
Narayana Kocherlakota,		
Minneapolis		
Loretta J. Mester,		
Cleveland		

Source: Standish as of April 3, 2014.

DÉJÀ VU ALL OVER AGAIN

Volatility in fixed income markets is back down to where it was before the Fed began discussing the tapering QE back in May 2013. The MOVE (Merrill Option Volatility Estimate) Index, which measures the market expectation for future volatility in the Treasury market, currently stands well below its historical average. We expect this to change as the weather-related drag on the U.S. economy begins to fade and inflation gradually begins to pick-up, altering expectations for monetary policy. Indeed, the Fed has already noted that monetary policy is not on a "preset course." §

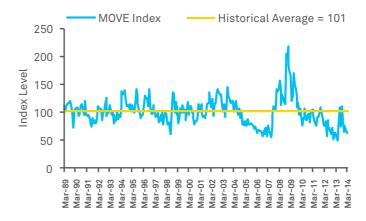
The Fed has already noted that monetary policy is not on a "preset course."

⁸ Janet L. Yellen. Senate Confirmation Hearings Before the Committee on Banking, Housing, and Urban Affairs, U.S. Senate. Washington, D.C. November 14, 2013.

⁹ http://www.federalreserve.gov/newsevents/press/monetary/20140319a.htm

In the past, rising interest spreads, by themselves, have not tended to result in wider spreads in U.S. credit markets.

Figure 4: Fixed Income Volatility has Fallen Back Near Pre-Taper Lows



Source: Bank of America Merrill Lynch as of March 31, 2014.

Our models of the Treasury market suggest valuations remain rich, particularly at the long-end of the Treasury curve. Yet, the recent sell-off in the short-end of the Treasury market and the flattening of the yield curve may be overdone in the near-term since Fed rate hikes are likely at least nine months to a year away. Historically, 2-year Treasury yields have led hikes in the federal funds rate by an average of three months.

Looking at other sectors of the fixed income markets, U.S. corporate bonds appear fairly valued. Historically, investment grade corporate and high yield bond spreads have been inversely correlated with movements in 10-year Treasury yields. In other words, when Treasury yields rise, spreads decline. This is primarily due to the fact that rising interest rates tend to be associated with improving economic fundamentals. We expect this time to be no different given steady corporate profitability, low default rates, and easy borrowing conditions.

In the past, rising interest rates, by themselves, have not tended to result in wider spreads in U.S. credit markets. Rather, it is typically deteriorating economic fundamentals that drive spreads wider at the tail end of the business cycle. But, as we look at the U.S. economy today, there are few signs of the characteristic imbalances that precede recessions. In fact, the U.S. continues to make progress on reducing the imbalances from the last economic cycle in the housing, consumer and government sectors.

Thus, despite our forecast for higher U.S. Treasury yields, we still believe credit spreads can hold in relatively well based on our expectation for a sustained U.S. economic recovery. We would liken the upcoming period to the Fed tightening cycles in 1994 or 2001 during which spreads in investment grade and high yield tightened after an initial adjustment to the change in the outlook for Fed policy. Should credit spreads come under pressure due to spike in Treasury market volatility, we would potentially view that as an opportunity to increase exposure.

Figure 5: U.S. Corporate Spreads Tend to Tighten When Interest Rates Rise (Correlation Analysis 36-month rolling)



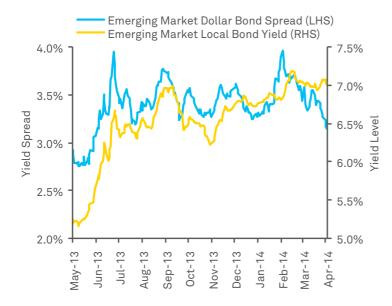
Source: Standish as of March 31, 2014.

Our view is that stronger growth in the U.S. and other developed markets will gradually filter through to emerging markets.

No sector of the fixed income market has been more battered by changing expectations for Fed policy than emerging market (EM) dollar denominated and local currency debt. EM dollar debt spreads increased from 290 basis points in April 2013 to 390 basis points in January 2014 before rallying back. Simultaneously, EM local currency yields increased from 5.23% to 7.20%. As a result, the EM asset class, particularly EM local debt, looks more attractive from a valuation perspective than it did a year ago. Not surprisingly, institutional money has started to flow back in and support the asset class.

Looking ahead, the outlook for emerging markets is clouded by slowing economic growth in China, a political corruption scandal in Turkey, and geopolitical uncertainty in the Russia and the Ukraine. Our view is that stronger growth in the United States and other developed markets will gradually filter through to emerging markets later this year, prompting investors to take a second look. Yet, it is important to be selective and avoid countries with structural weaknesses, such as Turkey. Instead, we prefer to focus on those countries that have been unjustly painted with the same brush, like Colombia or Mexico.

Figure 6: Emerging Market Local Debt Valuations Look Attractive



Source: JP Morgan as of April 3, 2014.

BNY Mellon Investment Management is one of the world's leading investment management organizations and one of the top U.S. wealth managers, encompassing BNY Mellon's affiliated investment management firms, wealth management organization and global distribution companies. BNY Mellon is the corporate brand of The Bank of New York Mellon Corporation and may also be used as a generic term to reference the Corporation as a whole or its various subsidiaries generally. • The statements and opinions expressed in this document are those of the $authors\ as\ of\ the\ date\ of\ the\ article,\ are\ subject\ to\ change\ as\ economic\ and\ market\ conditions\ dictate,\ and\ do$ not necessarily represent the views of BNY Mellon, BNY Mellon Investment Management EMEA Limited or any of their respective affiliates. The information contained in this document has been provided as a general market commentary only, and does not constitute legal, tax, accounting, other professional counsel or investment advice. is not predictive of future performance, and should not be construed as an offer to sell or a solicitation to buy any security or make an offer where otherwise unlawful. The information has been provided without taking into account the investment objective, financial situation or needs of any particular person. BNY Mellon Investment Management EMEA Limited and its affiliates are not responsible for any subsequent investment advice given based on the information supplied. This document is not investment research or a research recommendation for regulatory purposes as it does not constitute substantive research or analysis. To the extent that these materials contain statements about future performance, such statements are forward looking and are subject to a number of risks and uncertainties. Information and opinions presented in this material have been obtained or derived from sources which BNY Mellon believed to be reliable, but BNY Mellon makes no representation to its accuracy and completeness. BNY Mellon accepts no liability for loss arising from use of this material. If nothing is indicated to the contrary, all figures are unaudited.

Past performance is not a guide to future performance. The value of investments and the income from them is not guaranteed and can fall as well as rise due to stock market and currency movements. When you sell your investment you may get back less than you originally invested. • While the information in this document is not intended to be investment advice, it may be deemed a financial promotion in non-U.S. jurisdictions. Accordingly, where this document is used or distributed in any non-U.S. jurisdiction, the information provided is for use by professional and wholesale investors only and not for onward distribution to, or to be relied upon by, retail investors. • This document is not intended for distribution to, or use by, any person or entity in any jurisdiction or country in which such distribution or use would be contrary to local law or regulation. This document may not be distributed or used for the purpose of offers or solicitations in any jurisdiction or in any circumstances in which such offers or solicitations are unlawful or not authorized, or where there would be, by virtue of such distribution, new or additional registration requirements. Persons into whose possession this document comes are required to inform themselves about and to observe any restrictions that apply to the distribution of this document in their jurisdiction. The investment products and services mentioned here are not insured by the FDIC (or any other state or federal agency), are not deposits of or guaranteed by any bank, and may lose value. This document should not be published in hard copy, electronic form, via the web or in any other medium accessible to the public, unless authorized by BNY Mellon Investment Management EMEA Limited.

In Australia, this document is issued by BNY Mellon Investment Management Australia Ltd (ABN 56 102 482 815, AFS License No. 227865). Authorized and regulated by the Australian Securities & Investments Commission. • In Brazil, this document is issued by BNY Mellon Serviços Financeiros DTVM S.A., Av. Presidente Wilson, 231, 11th floor, Rio de Janeiro, RJ, Brazil, CEP 20030-905. BNY Mellon Serviços Financeiros DTVM S.A. is a Financial Institution, duly authorized by the Brazilian Central Bank to provide securities distribution and by the Brazilian Securities and Exchange Commission (CVM) to provide securities portfolio managing services under Declaratory Act No. 4.620, issued on December 19, 1997. • Securities in Canada are offered through BNY Mellon Asset Management Canada Ltd., registered as a Portfolio Manager and Exempt Market Dealer in all provinces and territories of Canada, and as an Investment Fund Manager and Commodity Trading Manager in Ontario. • In Dubai, United Arab Emirates, this document is issued by the Dubai branch of The Bank of New York Mellon, which is regulated by the Dubai Financial Services Authority. This material is intended for Professional Clients only and no other person should act upon it. • In Hong Kong, this document is issued by BNY Mellon Investment Management Hong Kong Limited. Regulated by the Hong Kong Securities and Futures Commission. • In Japan, this document is issued by BNY Mellon Asset Management Japan Limited. BNY Mellon Asset Management Japan Limited is a Financial Instruments Business Operator with license no 406 (Kinsho) at the Commissioner of Kanto Local Finance Bureau and is a Member of the Investment Trusts Association, Japan and Japan Securities Investment Advisers Association. • In Singapore, this document is issued by BNY Mellon Investment Management Singapore Pte. Limited Co. Reg. 201230427E. Regulated by the Monetary Authority of Singapore. • This document is issued in the UK and in mainland Europe, by BNY Mellon Investment Management EMEA Limited, 160 Queen Victoria Street, London ${\tt EC4V\,4LA.\,Registered\,in\,England\,No.\,1118580.\,Authorized\,and\,regulated\,by\,the\,Financial\,Conduct\,Authority.} \bullet \\$ This document is issued in the **United States** by BNY Mellon Investment Management.

BNY Mellon Cash Investment Strategies is a division of The Dreyfus Corporation. • BNY Mellon Western FMC, Insight Investment Management Limited and Meriten Investment Management GmbH do not offer services in the U.S. This presentation does not constitute an offer to sell, or a solicitation of an offer to purchase, any of the firms' services or funds to any U.S. investor, or where otherwise unlawful. • BNY Mellon Western Fund Management Company Limited is a joint venture between BNY Mellon (49%) and China based Western Securities Company Ltd. (51%). The firm does not offer services outside of the People's Republic of China. • BNY Mellon owns 90% of The Boston Company Asset Management, LLC and the remainder is owned by employees of the firm. • BNY Mellon owns a 19.9% minority interest in The Hamon Investment Group Pte Limited, the parent company of Blackfriars Asset Management Limited and Hamon Asian Advisors Limited both of which offer investment services in the U.S. • Services offered in the US, Canada and Australia by Pareto Investment Management Limited under the Insight Pareto brand. • The Newton Group ("Newton") is comprised of the following affiliated companies: Newton Investment Management Limited, Newton Capital Management Limited (NCM Ltd) and Newton Capital Management LLC (NCM LLC), NCM LLC personnel are supervised persons of NCM Ltd and NCM LLC does not provide investment advice, all of which is conducted by NCM Ltd. Only NCM LLC and NCM Ltd offer services in the U.S. • BNY Mellon owns a 20% interest in Siguler Guff & Company, LP and certain related entities (including Siguler Guff Advisers LLC). • BNY Mellon Investment Management EMEA Limited and any other BNY Mellon entity mentioned above are all ultimately owned by BNY Mellon, unless otherwise noted.

The Alcentra Group ARX Investimentos Ltda BNY Mellon Cash Investment Strategies BNY Mellon Western Fund Management Company Limited The Boston Company Asset Management, LLC CenterSquare Investment Management, Inc. CenterSquare Investment Management Holdings, Inc. The Dreyfus Corporation **EACM Advisors LLC** Hamon Investment Group Insight Investment Mellon Capital Management Corporation Meriten Investment Management The Newton Group Siguler Guff & Company LP Standish Mellon Asset Management Company LLC



Walter Scott & Partners Limited

本情報提供資料は、BNY メロン・グループ(BNY メロンを最終親会社とするグループの総称です)の資産運用会社が提供する情報について、BNY メロン・アセット・マネジメント・ジャパン株式会社が審査の上、掲載したものです。当資料は情報の提供を目的としたもので、勧誘を目的としたものではありません。当資料は信頼できると思われる情報に基づき作成されていますが、その正確性、完全性を保証するものではありません。ここに示された意見などは、作成時点での見解であり、事前の連絡無しに変更される事もあります。

BNY メロン・アセット・マネジメント・ジャパン株式会社 BNY Mellon Asset Management Japan Limited

金融商品取引業者:関東財務局長(金商)第406号 [加入協会]一般社団法人 投資信託協会 一般社団法人 日本投資顧問業協会